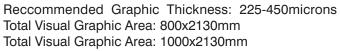
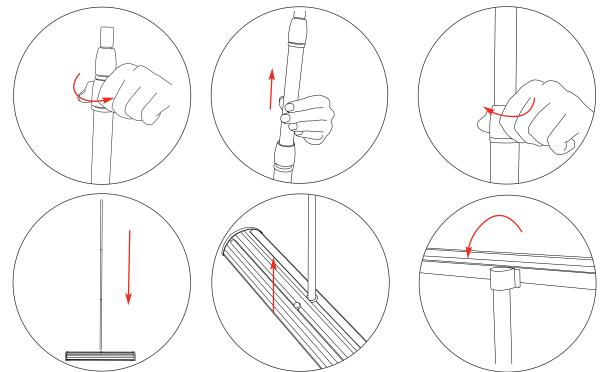
## Barracuda





Include a 150mm at the bottom(non-visible area in roller mechanism)



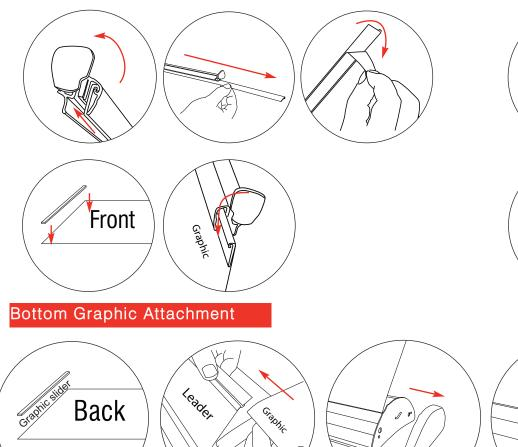
## Based on 800mm unit

We are continually improving and modifying our product range and reserve the right to vary the specifications without prior notice. All dimensions and weights quoted are approximate and we accept no responsibility for variance. E&OE.

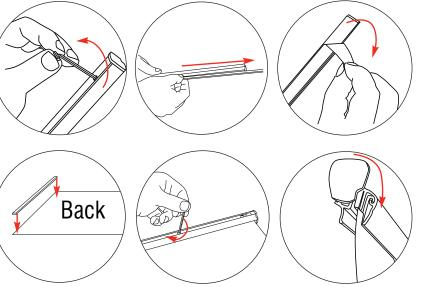
## Top Rail Attachment

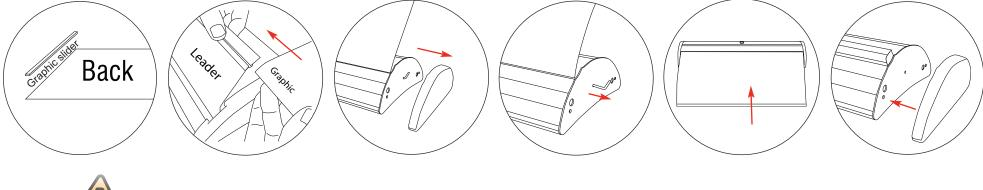
## Option 1 (Adhesive Rail Option)

.



Option 2 (Clamp Rail Option)





WARNING: Banner is pre-tensioned always attach graphic to Leader and top rail before removing the locking pin.

We are continually improving and modifying our product range and reserve the right to vary the specifications without prior notice. All dimensions and weights quoted are approximate and we accept no responsibility for variance. E&OE.